ARCHITECTURAL

FERENTIAL DISPERSION SERIES

CDD 10TX

Compact Coaxial Differential Dispersion System with 70/100V Line Transformer

Features

- Compact, CDD[™] passive two-way system
- Coaxial Differential Dispersion[™] technology
- Elegant UPM Formi composite enclosure
- User-rotatable coaxial drive unit
- Vertical and horizontal mounting options
- Screw-free perforated steel grille
- Discreet mounting accessories
- Integral inserts for eyebolt suspension
- Black or white standard colour options
- 70V/100V line transformer

Applications

- Live music clubs and bars
- Nightclubs
- Bars and restaurants
- Museums and AV spaces
- Convention centres
- Hotels
- Retail outlets
- Leisure centres
- Houses of Worship

The CDD10TX is a very compact two-way passive loudspeaker system incorporating a 70V/100V transformer (with a 5-way connector) that utilises a 10" (250mm) LF/1" (25mm) exit HF Coaxial Differential Dispersion driver.

It is uniquely placed to meet the foreground requirements of varied architectural applications that require upfront sound levels from a very compact enclosure and that benefit from amplifier efficiency by being able to daisy-chain loudspeakers through use of the inbuilt transformer.

The Coaxial Differential Dispersion technology employed in the CDD10TX delivers more consistent audience coverage than systems with fixed X° x Y° coverage patterns — projecting relatively more output to the rear of the audience, while having wide horizontal coverage close-up. Its innovative CDD driver achieves 'point source' summation of the LF and HF sections eliminating off-axis variations in frequency response associated with non-coaxial designs. Improving on conventional coaxial designs, which can suffer from high-frequency beaming, the driver features a static waveguide that merges seamlessly with the unique cone shape — maintaining the dispersion pattern out to very high frequencies.



The visually distinctive composite enclosure can be used in either horizontal (landscape) or vertical (portrait) orientation, with rotation of the driver easily accomplished by removing the screw-free, protective grille. The curved shape of the CDD10TX allows it to be surface-mounted close to a wall via an optional wall bracket or suspended from a ceiling by eyebolts or a horizontal yoke option.

Finished in black (RAL9005) or white (RAL9016) as standard, the CDD10TX can be supplied in any RAL colour to order.

A full-range, passive two-way system, the CDD10TX should be used with a compatible controller with appropriate limiter settings to provide system protection.

When used with the DX4.0 controller or an iKON amplifier, there are now enhanced DSP and FIR based pre-sets to deliver the absolute maximum performance and fidelity while limiter settings protect the integrity of the system

Martin Audio Ltd Century Point, Halifax Road, High Wycombe Buckinghamshire HP12 3SL, England

Telephone: +44 (0) 1494 535 312 Email: info@martin-audio.com



All information is Copyright © 2022 Martin Audio Ltd.

www.martin-audio.com

CDD10TX

ARCHITECTURAL



Compact Coaxial Differential Dispersion System with 70/100V Line Transformer

Technical Specifications

Acoustical

TYPE	Compact, Coaxial Differential Dispersion passive
	two-way system
FREQUENCY RESPONSE (5)	65Hz-20kHz ± 3dB, -10dB @ 55Hz
DRIVER	LF: 10" (250mm)/2.5" (63.5mm) voice coil, long excursion,
	shared ferrite motor system with HF
	HF: 1" (25mm) exit/1.4" (38mm) voice coil, polyimide dome
	compression driver
RATED POWER (2)	120W AES, 240W peak
RECOMMENDED AMPLIFIER	iK81
TRANSFORMER SETTINGS	70V line: 120W, 60W, 30W, 15W
	100V line: 120W, 60W, 30W
SENSITIVITY (8)	96dB
MAXIMUM SPL (9)	117dB continuous, 123dB peak
NOMINAL IMPEDANCE	Line transformer taps: 42, 83, 166, 333 ohms
DISPERSION (-6dB)	110°-75° horizontal, 60° vertical (user-rotatable)
CROSSOVER	2kHz passive
ENCLOSURE	28 litre, composite material
FINISH	Black or white textured paint
PROTECTIVE GRILLE	Black or white perforated steel with scrim cloth backing
CONNECTORS	Low profile 20A push-lock
PHOENIX CONNECTOR 5 WAY	70V: Common, 15W, 30W, 60W, 120W
	100V: Common, 30W, 60W, 120W
FITTINGS	6 x M8 inserts for wall bracket
	10 x M8 fly points
DIMENSIONS	(W) 323mm x (H) 513mm x (D) 310mm
	(W) 12.7ins x (H) 20.2ins x (D) 12.2ins
WEIGHT	16.9kg (37.23lbs)
ACCESSORIES	CDDWB10/12B wall bracket black
	CDDWB10/12W wall bracket white
	CDDY10B yoke assembly black
	CDDY10W yoke assembly white

Notes

- Notes

 (1)
 Measured on-axis in half (2pi) space at 2 metres, then referred to 1 metre.

 (2)
 AES Standard ANSI S4.26-1984.

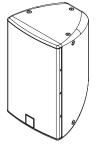
 (3)
 Measured in half (2pi) space at 2 metres with 1 watt input, using band limited pink noise, then referred to 1 metre.

 (4)
 Measured in half (2pi) space at 2 metres using band limited pink noise, then
- (5)
- Measured on matrix population of the second (6)
- limited pink noise, then referred to 1 metre.
 Measured in open (4pi) space at 2 metres using band limited pink noise, then referred to 1 metre.
 Measured in open (4pi) space at 2 metres with 2.83V input, using band limited pink noise, then referred to 1 metre.
 Calculated at 1 metre.
 Measured in half (2pi) space at 2 metres with 2.83V input, using band limited pink noise, then referred to 1 metre.

Trade Descriptions Act

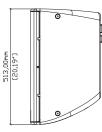
Due to Martin Audio's policy of continuing improvement, we reserve the right to alter these specifications without prior notice. Martin Audio is committed to refining state of the art sound reinforcement, combining in-depth product and field terming state of met sound connections, comming in septim product and next applications research with advanced manufacturing techniques. Every Martin Au-dio product is built to the highest manufacturing standards and rigorously tested to ensure that it meets the performance criteria specified in the design.

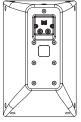














CDD10 TX



Martin Audio Ltd Century Point, Halifax Road, High Wycombe Buckinghamshire HP12 3SL, England

Telephone: +44 (0) 1494 535 312 Email: info@martin-audio.com

All information is Copyright © 2022 Martin Audio Ltd.

www.martin-audio.com